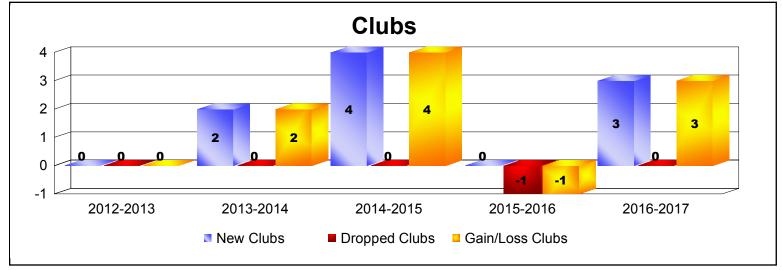
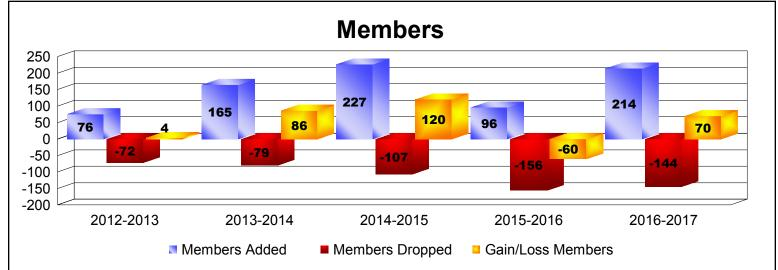
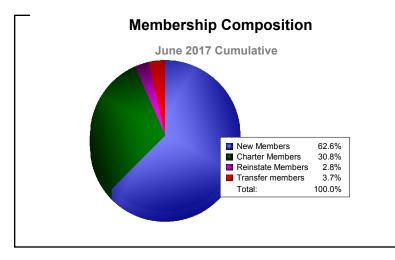
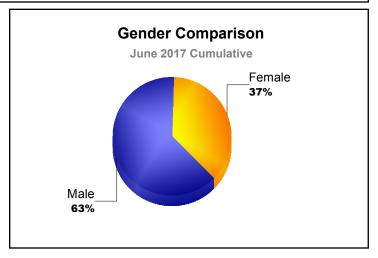
District T 4 As of June 2017 Cumulative

Year	New Clubs	Dropped Clubs	Gain/ Loss Clubs	New Members	Charter Members	Reinstate Members	Transfer Members	Total Member Added	Total Members Dropped	Gain/ Loss Members
2012-2013	0	0	0	75	0	1	0	76	-72	4
2013-2014	2	0	2	115	48	1	1	165	-79	86
2014-2015	4	0	4	108	111	6	2	227	-107	120
2015-2016	0	-1	-1	88	5	1	2	96	-156	-60
2016-2017	3	0	3	134	66	6	8	214	-144	70
Average	2	0	2	104	46	3	3	156	-112	44









MBR0065 Page 1 of 1 7/21/2017 12:53:18PM